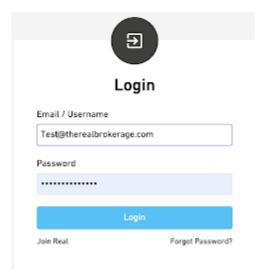


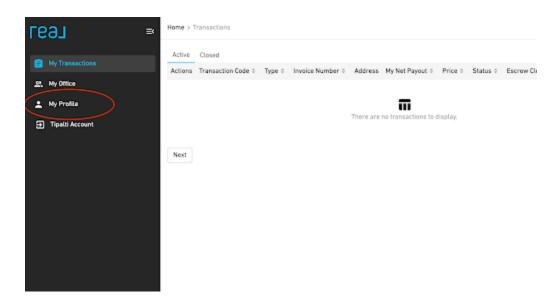
## **How Do I View My Stock Awards?**

You can view your stock contributions and matched amounts within your app profile.

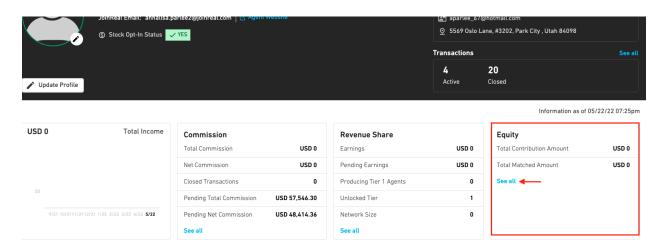
Log in to your account on the app or online at bolt.therealbrokerage.com:



Once logged in click on My Profile on the left hand side:



Under your profile information block, you will see the Equity box on the right hand side. You will see your total Contribution Amount and the Total Matched Amount. If you would like to see a detailed list of all the transactions with Total Contribution and Total Matched amounts, click on See All.



If you have additional questions, please watch this video.

You may also reach out to the support team if you need assistance by email us at support@therealbrokerage.com.